SAGITTARIUS

TAPS & SHOWERING

Construction Brass, Stainless steel & ABS

Finishes Chrome (Ni : 8-12um, Cr : 0.25-0.3um)

Product Type Contemporary

Water Pressure Min. 0.5 bar, Max. 6.0 bar

Plumbing Sys-

tems

Suitable for all plumbing systems

Fitting Brass and ABS G1/2" BSP thread

Guarantee 1 year against manufacturing faults

(excluding serviceable parts)

Additional Information

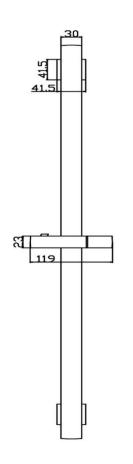
Chrome Brass 800mm Rail

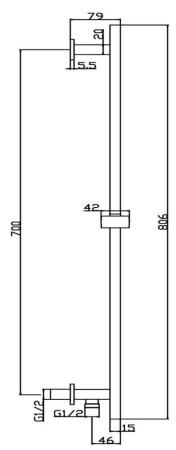
Chrome ABS Select Button 3 modes

Shower handset

Chrome adjustable ABS handset holder

Chrome 1.5m smooth PVC shower hose





TRENTO 3 MODE PUSH BUT-TON SLIDE RAIL KIT WITH OUTLET BLACK SRK/545/B

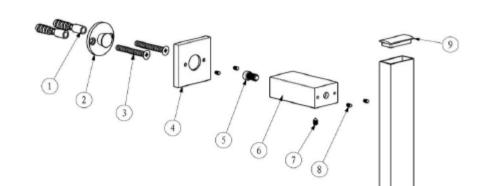


The information contained on this page was correct at the date of issue. Fitting dimensions are provided as a guide only. Some variation may occur due to manufacturing tolerances.

We pursue a policy of continuing improvement in design and performance of our products and so reserve the right to change specifications without prior notice

Flow Rates (Litres per minute)

System Pressure	0.1 Bar	0.2 Bar	0.3 Bar	0.5 Bar	1.0 Bar	1.5 Bar	2.0 Bar	3.0 Bar	4.0 Bar	5.0 Bar
	3.8	4.7	-	6.9	11.3	-	-	-	1	-



NO.	DESCRIPTION	QTY
1	ABS WALL PLUG	2
2	BRASS WALL BRACKET BASE	1
3	M4x30 S/STEEL SELF-TAPPING SCREW	2
4	BRASS BASE PLATE	2
5	M6x10 S/STEEL GRUB SCREW	2
6	M4x5 S/STEEL GRUB SCREW	1
7	BRASS SQUARE CONNECTOR	2
8	M3x6 S/STEEL GRUB SCREW	8
9	ABS CHROME COVER	2
10	ABS HANDSET HOLDER	1
11	30x15 BRASS RECTANGULAR RAIL	1
12	BRASS INLET CONNECTOR	1
13	Ø14*2 NBR O-RING	2
14	Ø8*1.5 NBR O-RING	1
15	BRASS WALL OUTLET CONNECTOR	1

