TAPS & SHOWERING

TEMP CONCEALED

W/EZ BOX

SR/597

2 WAY SHOWER MIXER

Construction Brass Body, Zinc alloy Handle

Finishes Chrome plated **Product Type** Contemporary

Water Pressure Tested Min. 0.2 bar, Max. 6.0 bar

Between

10 years against manufacturing faults Guarantee

(excluding serviceable parts)

Operating Water Pressure

LOW PRESSURE

0.2 - 0.5 bar

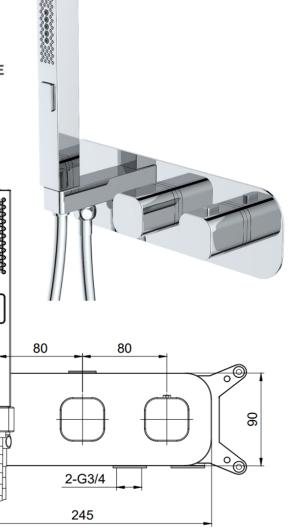


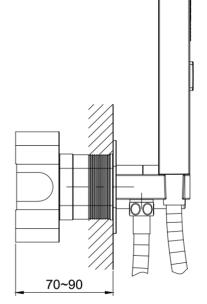
COMBI BOILER

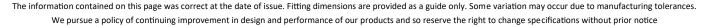


1.2 - 1.5+ bar









60

Flow Rates (Litres per minute)

System Pressure	0.1 Bar	0.2 Bar	0.3 Bar	0.5 Bar	1.0 Bar	1.5 Bar	2.0 Bar	3.0 Bar	4.0 Bar	5.0 Bar
(HANDSET)	-	-	-	5.7	6.5	-	8.6	10.6	12.4	14.1
(SPOUT)	-	-	-	10.3	12.3	-	15.9	19.5	22.3	25.1

