TAPS & SHOWERING

BASIN MIXER

SR/186/C

SHERO CLOAKROOM

Construction Brass Body, Zinc alloy Handle

Finishes Chrome plated **Product Type** Contemporary

Water Pressure Tested Min. 0.5 bar, Max. 6.0 bar

Between

10 years against manufacturing faults Guarantee

(excluding serviceable parts)

Operating Water Pressure



LOW PRESSURE 0.2-0.5 bar

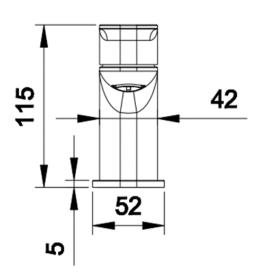


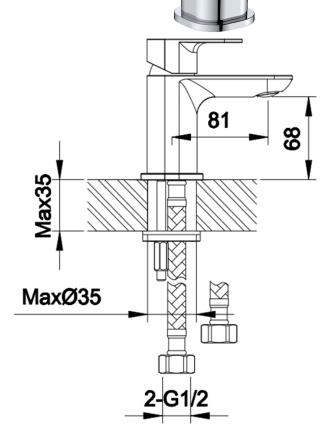
COMBI BOILER



HIGH PRESSURE 1.2 - 1.5+ bar



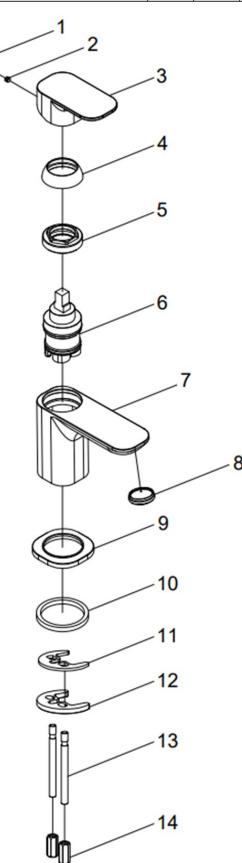




The information contained on this page was correct at the date of issue. Fitting dimensions are provided as a guide only. Some variation may occur due to manufacturing tolerances. We pursue a policy of continuing improvement in design and performance of our products and so reserve the right to change specifications without prior notice

Flow Rates (Litres per minute)

System Pressure	0.1 Bar	0.2 Bar	0.3 Bar	0.5 Bar	1.0 Bar	1.5 Bar	2.0 Bar	3.0 Bar	4.0 Bar	5.0 Bar
	-	-	-	10.5	12.8	-	17.0	20.0	23.0	-



1	COVER CAP	1
2	GRUB SCREW	1
3	HANDLE	1
4	HANDLE COLLAR	1
5	CARTRIDGE LOCK NUT	1
6	CARTRIDGE	1
7	TOP BODY	1
8	AERATOR	1
9	BASE PLATE	1
10	WASHER	1
11	HORSE-SHOE WASHER	1
12	HORSE-SHOE FIXING PLATE	1
13	FLEXITAILS	2
14	BRASS FIXING NUT	2